

Wisconsin basketball facts for 1959-60. 1959

Madison, Wisconsin: National "W" Club, 1959


https://digital.library.wisc.edu/1711.dl/62X7CYZCX7PUD83

http://rightsstatements.org/vocab/InC/1.0/

The libraries provide public access to a wide range of material, including online exhibits, digitized collections, archival finding aids, our catalog, online articles, and a growing range of materials in many media.

When possible, we provide rights information in catalog records, finding aids, and other metadata that accompanies collections or items. However, it is always the user's obligation to evaluate copyright and rights issues in light of their own use.

WISCONSIN





BASKETBALL FACTS FOR 1959-60

Published by National "W" Club

(An Alumni Organization of Major Letterwinners)

1959-60 Wisconsin Varsity Basketball Squad Roster

No.	Name	Pos.	Ht.	Wt.	Age	Class	Home Town, High School and H.S. Coach
3	*Clow, Fred	C	6-4	195	21	Sr.	Rockford, Ill. (East)—Art Sadtler
4	Box, Richard	G	5-11	140	20	So.	Herrin, Ill.—Bob Hutchison
5	Krueger, John	F	6-0	180	19	So.	Reedsburg—Nick Holmes
10	Ulwelling, Jack	G	5-11	175	19	So.	Appleton—Dick Emanuel
11	Powers, Robert	G	6-11/2	172	19	So.	Madison (East)—Verlyn Belisle
12	†*Murray, Rick	F	6-2	178	21	Sr.	Three Lakes—T. Newcomb
14	VanderMeulen, Dave	F	6-41/2	194	20	Jr.	Madison (East)—Milt Diehl
15	Nelson, Bill	G	5-101/2	170	19	So.	Manitowoc—John Jung
20	Ludtke, Dick	G	6-2	172	21	So.	West Allis (Nathan Hale)—Clyde Rusk
22	*Dutrisac, Dick	G	6-31/2	189	20	Jr.	Wausau (Senior)—Marsh Taylor
23	*Biggs, Jim	F	6-21/2	180	21	Jr.	Chicago, Ill. (Phillips)—Oscar Brotham
24	*Barneson, Bob (C)	F	6-31/4	192	21	Sr.	Eau Claire (Senior)—John Novak
30	Gharrity, Marty	G	6-2	175	20	So.	Shawano—Rudy Ellis
31	*Serbiak, Robert	G	6-1	191	25	Sr.	Milwaukee (Pulaski)—Walter Olen
41	Zwakman, John	F	6-21/2	200	19	So.	Superior (Central)—Walter West
44	Slavik, Robert	F	6-41/2	197	20	So.	Stevens Point (P. J. Jacobs)—Otis Mehlberg
45	Hughbanks, Tom	C	6-51/2	210	19	So.	Green Bay (East)—Carl Sunby
52	Kotter, Jack	C	6-7	186	19	So.	Mt. Vernon, Ill.—Scott Gill
53	*Rossin, Bob	C	6-71/2	217	20	Jr.	Mauston—Jim Stevens

[&]quot;Denotes major letterman. | Junior Varsity award.

Wisconsin Basketball Record For 1958-59

	WISCON	ISIN	GAME BY G	AME	IN	1958	-59			GAME-BY-G.	AME SCOR	ING
				Wis.		is.	01	pp.		LEADERS FOR	R '58-'59 SEA	ASON
				Opp		%	%		Attend.			
Date	Place	Wis.			FG	FT	FG	FT		Game		Points
Dec. 2	Madison	47	Marquette		262	536	450	800	10,026	Marquette	Kulas	12
Dec. 6	Houston	37	Rice		211	433	450	636	2,000	Rice	Kulas	14
Dec. 8	Dallas	63	So. Methodist		356	579	477	731	5,105	So. Methodist	Barneson	20
Dec. 13	Madison	56	Notre Dame		360	476	309	923	6,830	Notre Dame	Barneson	19
Dec. 15	Madison	68	Missouri	60	404	722	315	609	3,610	Missouri	Barneson	18
Dec. 19	Madison	48	Washington	62	306	588	360	857	5,744	Washington	Kulas	20
Dec. 20	Iowa City	53	California	68	370	619	500	667	8,550	California	Kulas	14
Dec. 30	Indianapolis	55	Butler	69	421	500	500	680	7,000	Butler	Kulas-Gross	18
Jan. 3	Minneapolis	66	Minnesota	79	365	400	390	704	7,533	Minnesota	Jefferson	15
Jan. 5	Madison	51	Illinois	77	268	500	382	682	3,618	Illinois	Kulas	14
Jan. 10	Lafayette	61	Purdue	84	388	429	474	400	8,750	Purdue	Kulas	26
Jan. 12	Madison	74	Michigan		353	615	467	696	3,016	Michigan	Barneson	17
Feb. 2	Madison	57	Michigan State		277	708	473	692	7,410	Michigan State	Jefferson-St	eph-
											ens-Serbia	
Feb. 7	Columbus	72	Ohio State	78	373	476	427	538	11,277	Ohio State	Barneson	12
Feb. 9	Madison	91	Purdue	86	467	677	409	667	2,934	Purdue	Murray	27
Feb. 14	Madison	84	Iowa		467	667	482	538	5,977	Iowa	Biggs	29
Feb. 16	Champaign	54	Illinois		218	556	455	722	6.067	Illinois	Barneson	19
Feb. 21	Madison (TV)		Minnesota		291	381	420	458	5,606	Minnesota	Hackbart	11
Feb. 23	Ann Arbor	63	Michigan		280	567	370	818	3,000	Michigan	Barneson	12
Feb. 28	Madison	82		86	410	667	471	667	3,756	Northwestern	Biggs	30
Mar. 2	East Lansing	73	Michigan State		359	680	420	520	7,411	Michigan State	Biggs	22
Mar. 7	Bloomington		Indiana	100000000000000000000000000000000000000	314	643	430	719	6,000	Indiana	Barneson	15
IVICIL.	Dioonington		11010101		9.1.1		100	_	0,000		13d111CBOII	10
									131,220			
		W	ISCONSIN G	AMI	E BY	GA	ME	TO	DATE	IN 1959-60		
Dec. 1	Madison	82	Butler	- 88	500	762	473	621	4,076	Butler	Ulwelling	21
	Madison		Iowa State		314	733	439	650	4,534	Iowa State	Gharrity-	21
Dec. 5	Madison	99	Towa State	- 11	914	100	100	000	4,004	10wa State	Murray	10
D 7	Coult Don't	=0	Matra Dama	70	342	652	500	632	3,840	Notre Dame		10
Dec. 7	South Bend		Notre Dame			654	286	622			Hughbanks	12
Dec. 12	Madison		Ioyola (Ill.)		523 441	609	345	541	4,500	Loyola	Gharrity	27
Dec. 14	Columbia	66	Missouri	- 18	441	009	343	041	5,000	Missouri	Gharrity	18

Badger Basketball Has New Look

There's a 'new look' awaiting University of Wisconsin basketball fans as Coach John Erickson and his new staff prepare for their first year heading up the school's basketball program.

The ever-optimistic Erickson has high hopes for a successful first year, and all loyal Badger basketball fans share his hopes that he can lead Wisconsin out of the basketball wilderness. Seven lettermen return from the 1958-59 team that won just three of twenty-two games, and finished last in the Big Ten for the second year in a row, wiht a 1-13 record. In fact, over the past five seasons the Badgers have won just sixteen games in seventy Big Ten encounters and not since the 1953-54 season has a Wisconsin team finished in the first division.

Lettermen returning include team Captain Bob Barneson, Eau Claire, a 6-3 senior, the team's leading scorer a year ago with 259 in 21 games, and the leading rebounder from his forward position. Two other veteran forwards return, Fred Clow, Rockford, Ill., a 6-4 senior, and Jim Biggs, Chicago, Illinois, a 6-2½ junior, who blazed the nets in the latter portion of the 1958-59 schedule, recording 30, 29, 24, and 22 points against Northwestern, Iowa, Purdue, and Michigan State in single game efforts that surpassed the accomplishments of any other Wisconsin sophomore in history.

Bob Rosin, a 6-7½ junior from Mauston who saw enough action to win a major "W" last year is the tallest man on the squad, and much of the Badgers' hopes ride with his improved play in the coming season. Rossin scored 51 points last year playing in fourteen games though seeing limited action.

Three lettermen guards return, headed by Bob Serbiak, a 6-1 Milwaukee senior, and Rick Murray, a 6-2 Three Lakes senior. Serbiak was a consistent scorer in the final four games of last season, gathering his season high of 14 points in the final game against Indiana. Murray was a good scorer at times, scoring 27 points the night Wisconsin upset Purdue for their lone Big Ten win, and he finished the year with 118 points in 17 games. The other veteran in the backcourt is 6-3½ Dick Dutrisac, Wausau junior, who scored 34 points in eleven games, seeing limited action due to an injured back.

One other letterman may be available, following Wisconsin's Rose Bowl trip, and that is Dale Hackbart, who joined the squad for the second semester last year, and added rebounding strength to the Badgers' board play. He was the leading scorer as Wisconsin lost to Minnesota at Madison last February 69-50, with 11 points.

Newcomers hold the key to any sustained success the Badgers hope to attain, and the most promising men in practice to date have been sophomores Marty Gharrity, a 6-2 all-state guard from Shawano (he holds the Wisconsin State basketball tournament record of most points in one game at 44); Jack Ulwelling, another all-state guard from Appleton, who stands 5-11½; Bob Powers, a 6-1½ guard from Madison East High School; Bill Nelson, another guard who hails from Manitowoc, and stands 5-10, and Dick Box, an Illinois guard all-stater, who played on the 1957 Herrin, Ill. team that won the state crown. Box weighs 140, and is 5-11.

While there is a wealth of guards, the sophomore talent at forward and center is lacking, with only Tom Hughbanks, a 6-5 Green Bay East graduate, Jack Kotter, a 6-7, 186 Mount Vernon, Illinois product

and John Zwakman, a 6-21/2 Superior Central boy appearing capable of breaking in and helping the Badgers at these positions. Hughbanks appears to be the best Wisconsin rebounder.

Erickson believes that Dave VanderMeulen, a $6-4\frac{1}{2}$ junior and Madison East graduate who was on last year's squad and saw little action, has matured to a varsity berth, and he may be the surprise of the 1959-60 season. Dave was a hard driving guard in high school, and seems to have regained that spark in drills thus far.

Erickson's plan of attack revolves around a 'controlled' fast break, and he realizes that his squad's definite lack of height may be a big factor in the outcome of most games on the 1959-60 schedule. He feels, however, that his current squad has good potential, and that once they master the fine points of a 'running' game, the Badgers will be a formidable aggregation.

His plan of attack may consist, at this writing, of a 2-3 offense, meaning two men (the best rebounders on the squad) under the basket, and three men out, preferably the three men that can move the ball and score the baskets at a high shooting percentage.

All in all, the basketball outlook for Wisconsin is hopeful, and it should be an interesting season. Erickson and his assistants, John Orr and Ron Nord, face a big task ahead; they feel they can accomplish much in this first year of rebuilding.

(The Badgers suffered the loss of forward Jim Biggs for first semester action on November 30 when he underwent an hernia operation at University Hospitals).

1959-60 University of Wisconsin Basketball Schedule

Dec.	1—Wisconsin 82, Butler	88
Dec.	5-Wisconsin 53, Iowa State	71
Dec.	7-Wisconsin 58, Notre Dame	78
Dec.	12-Wisconsin 85, Loyola (Ill.)	67
Dec.	14—Wisconsin 66, Missouri	78
Dec.	14—Wisconsin 66, Missouri 19—At Marquette in Milwaukee	8:00 p.m. CST
Dec.		8.00 p.m. CST
	26—Queen City Tournament	7:30 p.m. EST
	(Boston College)	
Dec	28—Queen City Tournament	9:30 nm EST
200.	(Boston College, Canisius,	
	teams entered with Wisco	
	starting time on Dec. 28 is 7	
Ton	2—Michigan State at Madison*	
	4—Iowa at Madison	8:00 p.m. CST
	9—Purdue at Lafayette, Ind.	
Jan.	11—Northwestern at Madison	8:00 p.m. CST
Jan.	27—North Dakota at Madison	8:00 p.m. CST
	NET 1 (A. 1) EXCESSES EN LA CONTRACTOR DE	
Jan.		1:30 p.m. CST
	6—Indiana at Madison	
	8—Ohio State at Madison	8:00 p.m. CST
STATE OF THE REAL PROPERTY.	13—At Indiana	7:35 p.m. CST
	15—At Iowa	7:30 p.m. CST
	20—Illinois at Madison	1:30 p.m. CST
	22—At Michigan	7:00 p.m. CST
	27—At Ohio State	7:00 p.m. CST
	29—At Northwestern	8:00 p.m. CST
Mar.	5—Purdue at Madison	1:30 p.m. CST
Dam	ombor. University of Wisconsin	Saturday home

Remember: University of Wisconsin Saturday home basketball games will start at 1:30 p.m.

*TV game

1959-60 University of Wisconsin Basketball Team



John E. Erickson Head Coach



John Orr Assistant



Ronald Nord Assistant



Robert Barneson (24) Eau Claire



James Biggs (23) Chicago, Ill.



Richard Murray (12) Three Lakes



Robert Serbiak (31) Milwaukee



Robert Rossin (53) Mauston



Richard Dutrisac (22) Wausau



Fred Clow
(3)
Rockford, Ill.



John Ulwelling (10) Appleton



Martin Gharrity (30) Shawano



Thomas Hughbanks (45) Green Bay



William Nelson (15) Manitowoc



John Zwakman (41) Superior



Robert Powers (11) Madison



David Vandermeulen (14) Madison



Richard Ludtke (20) West Allis



Richard Box (4) Herrin, Ill.



Jack Kotter (52)
Mt. Vernon, Ill.



John Krueger (5) Reedsburg



Robert Slavik (44) Stevens Point

Facts and Figures on 1959-60 Badger Cagers

BOB BARNESON—Captain of this year's squad—entering his third year of varsity competition—was a starter for the past two years and one of the most consistent performers—last year led the team in scoring with 259 points and rebounding with 152—home town is Eau Claire—6-4—21—187 lbs.

Career Record To Date All Games

Year 1957-58 1958-59	22	fga 177 234	57	pct. 322 397	63	33	524	130	61	147	6.7
						_			_		
Totals	43	411	150	360	171	106	626	282	144	406	9.5
		В	ig '	Ten	Gam	es (Only				
1957-58	14	111	35	315	46	28	609	79	44	98	7.0
1958-59	13	150	57	380	59	44	746	104	50	158	12.2
		-				_			_		
Totals	27	261	92	348	105	72	686	183	94	256	9.6

FRED CLOW—21-year-old senior from Rockford, Ill. East high school—has lettered the past two years—has a marked reluctance to shoot but is a good shot from around the free throw line—excellent rebounder, being counted on heavily this year—6-4—195 pounds.

Career Record To Date All Games

Year 1957-58 1958-59	9 13 16	fga 47 67		pct. 298 209	fta 10 31		400	1000	19	32	av. 2.5 3.1
Totals	29						 555	128	54	82	2.8
		Big	g T	en C	am	es (Only				
1957-58	6	22	6	273	5	2	400	25	7	14	2.3
1958-59	8	43	8	186	21	16	762	46	17	32	4.0
Totals	14	65	14	230	26	18	692	71	- 24	46	3.2

ROBERT SERBIAK—24-year-old senior from Milwaukee—prepped at Pulaski High and entered U. of W. but joined Army after one semester—has lettered for past two seasons, seeing most of his action in his junior year—not noted for being big scorer but is squad's playmaker and holler guy—married—6-1—189.

Career Record To Date All Games

g 11 18	fga 26 78	8	308	fta 8 15		pct. 500 667	reb. 12 25	pf 11 23	tp 20 74	av. 1.8 4.1
29							37	34	94	3.0
5						100 mm (100	9	0	1	0.9
12	70			14	10	714	20	21	74	0.2 6.2
177	70		444	10	-			21	75	3.2
	11 18 29 5 12	11 26 18 78 ———————————————————————————————————	11 26 8 18 78 32 — — — — — — — — — — — — — — — — — — —	11 26 8 308 18 78 32 410 29 104 40 385 Big Ten C 5 2 0 000 12 70 32 457	11 26 8 308 8 18 78 32 410 15 ————————————————————————————————————	11 26 8 308 8 4 18 78 32 410 15 10 29 104 40 385 23 14 Big Ten Games C 5 2 0 000 2 1 12 70 32 457 14 10	11 26 8 308 8 4 500 18 78 32 410 15 10 667 29 104 40 385 23 14 609 Big Ten Games Only 5 2 0 000 2 1 500	11 26 8 308 8 4 500 12 18 78 32 410 15 10 667 25 29 104 40 385 23 14 609 37 Big Ten Games Only 5 2 0 000 2 1 500 2 12 70 32 457 14 10 714 20	11 26 8 308 8 4 500 12 11 18 78 32 410 15 10 667 25 23 29 104 40 385 23 14 609 37 34 Big Ten Games Only 5 2 0 000 2 1 500 2 0 12 70 32 457 14 10 714 20 21	11 26 8 308 8 4 500 12 11 20 18 78 32 410 15 10 667 25 23 74 29 104 40 385 23 14 609 37 34 94 Big Ten Games Only 5 2 0 000 2 1 500 2 0 1 12 70 32 457 14 10 714 20 21 74

RICHARD "RICK" MURRAY — 22-year-old senior from Three Lakes—earned a varsity letter last year as guard—started the season slow but had a tremendous finish in scoring—was fifth in total points last year with biggest night against Purdue when he netted 27—very good speed and a deadly jump shot—should see a lot of action—6-2—180.

Career Record To Date

Year 1957-58		fga 33					pct. 286	reb.	pf 2		av.
1958-59	17	148	52	351	32	14	437	33	14	118	6.9
Totals	- 24	181	61	337	39	16	410	42		138	4.9

Big Ten Games Only

1957-58	5	14	2	143	5	1	200	3	2	5	1.0
1958-59	12	139	50	360	31	14	452	29	11	114	9.5
Totals	17	153	52	340	36	15	417	32	13	119	5.3

JIM BIGGS—junior from Chicago, Ill.—won freshman numerals in 1956 but elected to sit out next season—one of most pleasant surprises on last year's squad—was third in total points and led individual scorers in 3 games—biggest nights against Northwestern (30) and Iowa (29)—very quick and being primed for big scoring role—6-2—180.

Career Record To Date All Games

Year 1958-59								reb. 62			
		Bi	g T	en C	am	es (Only				
1958-59	12	159	56	352	50	36	720	61	15	148	12.3

BOB ROSSIN—Junior from Mauston, Wis.—one of biggest men on the current squad at 6-8—saw limited action last year but won major letter—fine rebounder with some question about his scoring ability—could be big asset to a generally small squad—20 years old—225.

Career Record To Date

Year 1958-59	g 14	fga 40	fg 16	pct. 400	fta 32	ft 19	pct. 606	reb. 40	pf 24		av. 3.6
		Big	g T	en G	ame	es (Only				
1958-59	9	34	14	412	21	12	571	33	24	40	4.4

DICK DUTRISAC—Junior from Wausau, Wis.—Won major W last year as a guard—has some of the best scoring potential on the squad and will probably see a good deal of action this year—erratic scorer last year but showed good ball handling ability—6-3—180—20 years old.

Career Record To Date All Games

Year 1958-59								reb. 23		10 mm - 10 mm	av. 3.1
		Big	g T	en G	am	es C	Only				
1958-59	9	54	16	296	10	2	200	22	2	34	3.8

DAVE VANDERMEULEN—6-4—195—20-year-old junior—was a squad member last year, participating in only 3 games—works out of the guard position—graduate of Madison East High where he was a three sport letterman—has good touch but has been erratic—could be one of the year's surprises if he continues to improve.

RICHARD LUDTKE — 6-2—172—21-year-old junior—squad member last year, however did not see any action—won frosh numerals in 1956 but sat out the next season—All-State choice in 1956 tournament, participating for West Allis.

RICHARD BOX—5-11—140—sophomore from Herrin, Ill.—was All-State choice in high school on Herrin's state championship squad—broke school's high school scoring record—One of fastest men on the squad this year with great scoring potential.

(continued on next page)

Facts and Figures --

(continued from page 5)

JOHN KRUEGER — 6-0—180—19-year-old soph from Reedsburg, Wis.—3 sport letterman in high school—was All-State guard in basketball as well as an All-Conference choice in football—Gets a shot away faster than anyone on squad—very quick and fine rebounder for his size.

JACK ULWELLING—6-0—175—19-year-old soph from Appleton, Wis.—Was All-State choice at guard while playing in the State Tournament—One of the outstanding prospects on the current squad—fast, excelent shot and playmaker—has potential to be best back court prospect since Ab Nicholas—should be heard from this year.

BOB POWERS—Madison East product, where he led East to State Championship in 1958—Was All-State, and voted most valuable player in Big Eight in senior year—6-2—175—19 years old and a sophomore—very promising as a guard on the frosh squad.

BILL NELSON—smallest man on the squad at 5-10—from Manitowoc, Wis., where he led team to the consolation championship in the State Tourney — was elected to the All-State third team as well as winning All-Conference honors in the Fox River Valley Conference—overcomes his size handicap by being very quick—has a good shot and should see action.

MARTY GHARRITY - Holder of State Tournament

record for points scored in single game (44) and entire tournament (81) — Hails from Shawano and was elected to the All-State teams in junior and senior years—Played on squads that won the tourney in his sophomore and junior years—finished 3rd in senior year—Excellent shot but needs work on defense—will probably see a lot of action as a guard.

JOHN ZWAKMAN—6-3—200—19-year-old soph from Superior, Wis.—standout for Superior squad in 1958 State Tournament—is a fine shot and does good job off the boards—maybe a little slow, but should come around.

ROBERT SLAVIK — 6-5—197—20-year-old soph from Stevens Point, Wis.—All-Wisconsin Valley selection in basketball but also won letter in football and tennis—very promising as a frosh—good rebounder—better than average shot.

TOM HUGHBANKS—6-5—210—Green Bay, Wis.—Tom's a sophomore that should do a lot of playing for the Badgers this year—was an All-State selection in basketball in 1958 as well as being named to the All-Conference squads in '57 and '58—very fine rebounder—good shot—exceptional speed for his size.

JACK KOTTER—one of the biggest men on the squad at 6-7—soph from Mt. Vernon, Ill.—All - Southern Illinois in 1958—hampered somewhat because of weight (only 186) but is tough rebounder nonetheless—good shot and with experience could turn into real fine pivot man.

WISCONSIN FRESHMAN BASKETBALL SQUAD ROSTER

WHITE SQUAD

No. 4	Name Jim Bruins	Pos.	Ht. 6-4 5-10	Wt. 180 170	Age 18 18	Home Town, High School and H.S. Coach Oshkosh—Ron Nord Eau Claire—Harry Gibbs
14 11 15 20 44 55 33 40 45	John Coggins Alan Holverson Dan Mills Lonnie Ostrom Don Patterson Pat Richter Ken Siebel John Stone William Tomb Dale Hackie	GGGFGCFCFC	5-10 5-9 5-9 6-5 5-11 6-5 6-4 6-4 6-2 6-6	170 160 155 190 175 225 200 205 180 175	18 18 18 18 18 18 18 18	Newark, Ill.—Pat Malone Black River Falls—Sam Young Silvis, Ill.—Ernie Kivisto Pekin, Ill.—Bob Cain Madison (East)—Verlyn Belisle Rock Falls, Ill.—Elmer Plew Whitefish Bay—Nick Kuehl Oak Park, Ill.—Harry Kinert Medinah, Ill. (Lake Park)—Gerald Carpenter

CARDINAL SQUAD

Brad Armstrong	G	5-11	180	19	Janesville—Bob Krueger
Tom Black	C	6-9	230	18	West Salem—Horace Moran
Nick Brod	F	6-5	180	18	Huron, S. D.—Carold Heier
	G	6-0	195	18	Rockford, Ill.—Art Sadtler
	C	6-5	185	18	Milwaukee—Bob Neja
	G	6-3	190	18	Silvis, Ill.—Ernie Kivisto
	F	6-2	180	18	Normal, Ill.—Fran Sommers
	G	6-0	180	18	Dixon, Ill.—Lyle Bogott
	F	6-3	185	18	Green Bay (East)—Al Reed
	F	6-3	200	18	Crystal Lake, Ill.—Bob Menke
Pierce White	G	6-1	175	18	Gurnee, Ill.—Mike Galgan
	Tom Black Nick Brod Doug Dahlgren Tom Gwyn Gary Hobbs Bill Kirby Jim Mortenson Robert Wittig John Hess	Tom Black Nick Brod F Doug Dahlgren Tom Gwyn C Gary Hobbs G Bill Kirby Jim Mortenson Robert Wittig John Hess F	Tom Black C 6-9 Nick Brod F 6-5 Doug Dahlgren G 6-0 Tom Gwyn C 6-5 Gary Hobbs G 6-3 Bill Kirby F 6-2 Jim Mortenson G 6-0 Robert Wittig F 6-3 John Hess F 6-3	Tom Black C 6-9 230 Nick Brod F 6-5 180 Doug Dahlgren G 6-0 195 Tom Gwyn C 6-5 185 Gary Hobbs G 6-3 190 Bill Kirby F 6-2 180 Jim Mortenson G 6-0 180 Robert Wittig F 6-3 185 John Hess F 6-3 200	Tom Black C 6-9 230 18 Nick Brod F 6-5 180 18 Doug Dahlgren G 6-0 195 18 Tom Gwyn C 6-5 185 18 Gary Hobbs G 6-3 190 18 Bill Kirby F 6-2 180 18 Jim Mortenson G 6-0 180 18 Robert Wittig F 6-3 185 18 John Hess F 6-3 200 18

WISCONSIN'S MOST VALUABLE PLAYERS

1941—*Gene Englund, center
1942—*John Kotz, forward
1943— Bob Sullivan, forward
1944— Ray Patterson, center
1945— Ray Patterson, center
1946— Robert Cook, forward
1947—*Glen Selbo, guard
1948— Robert Cook, forward
1949— Don Rehfeldt, center
1950—*Don Rehfeldt, center
1951— Ab Nicholas, guard
1952— Ab Nicholas, guard
1953— Charles Siefert, guard
1954— Paul Morrow, center
1955— Richard Cable, forward
1956— Dick Miller, guard
1957— Bob Litzow, forward
1958— Walter Holt, guard
1959— Bob Barneson, forward
1909— Bob Barrieson, forward

^{*}Also won Big Ten trophy.

CHAMPIONSHIPS WON BY WISCONSIN

1907	W	6	L	2	(Shared)
1912	W	12	L	0	(Shared)
1913	W	11	L	1	(Outright)
1914	W	12	L	0	(Outright)
1916	W	11	L	1	(Outright)
1918	W	9	L	3	(Outright)
1921	W	8	L	4	(Shared)
1923	W	11	L	1	(Shared)
1924	W	8	L	4	(Shared)
1929	W	10	L	2	(Shared)
1935	W	9	L	3	(Shared)
1941	11/12/2006/57	5440	T,	1	(Outright)
			L	3500	(Outright)
1947	VV	9	ш	0	(Outlight)

Won 6 outright, shared 7 others. (Shares Big Ten record on titles)

GAMES WON AND LOST

Non-C	Non-Conf.			Total		
w	L	W	L	W	L	
At Home 2	2	1	6	3	8	
Away 0	4	0	7	0	11	
Totals2	<u>-</u> 6		13	3		

SPECIAL SEASON HONORS

1958-59 Honorary Captain—Bob Barneson, Eau Claire

1959-60 Team Captain—Bob Barneson, Eau Claire

1958-59 Most Valuable Player—Bob Barneson, Eau Claire

1958-59 Freshman Captain—Jack Ulwelling, Appleton

Recommended for Sophomore Manager, 1959-60—Paul Neimann, Superior

FINAL WISCONSIN BA	SI	KETE	AL	LTE	AM :	STA	TIS	TICS	_2	2 Ga	mes
Name	G	FGA	FG	Pct.	FTA	FT	Pct.	Reb.	PF	Pts.	Av.
Bob Barneson, f	21	234	93	397	108	73	676	152	83	259	12.3
Brian Kulas, g		200	76	380	67	37	552	60	32	189	15.8
Jim Biggs, f		167	56	335	52	37	712	62	16	149	8.7
Ivan Jefferson, f		164	52	317	80	35	437	114	36	139	6.3
Rick Murray, g	17	148	52	351	32	14	437	33	14	118	6.9
Steve Stephens, g	22	92	30	326	52	39	750	49	27	99	4.5
Ray Gross, c	12	103	41	398	36	15	417	82	31	97	8.1
Bob Serbiak, g		78	32	410	15	10	667	25	23	74	4.1
Bob Rossin, c	14	40	16	400	32	19	606	40	24	51	3.6
Fred Clow, f-c	16	67	14	209	31	22	710	74	35	50	3.1
Dale Hackbart, f	10	51	15	294	23	10	435	35	18	40	4.0
Dick Dutrisac, g	11	56	16	286	10	2	200	23	2	34	3.1
Dave Mills, g	14	34	15	441	11	3	273	19	11	33	2.6
John Stack, f-c	16	68	10	147	8	1	125	46	11	21	1.2
Loren Ehlers, f	3	6	3	500	9	6	667	1	3	12	1.2
Dave Miller, c	4	2	1	500	3	2	667	1	5	4	1.0
Tom Jackson, f		7	0	000	6	4	667	5	3	4	0.6
Jim Rogneby, g	8	6	1	167	3	1	333	3	2	3	0.4
Dave Vandermeulen, g	3	4	0	000	1	0	000	1	2	0	0.0
	-			-		-			-		
TOTALS		1526	523	343	579		569	100000000000000000000000000000000000000		1376	62.6
OPPONENTS	22	1637	700	428	518	343	662	1187	407	1743	79.2

1959 SEASON SINGLE GAME HIGHS

Total Points Scored—30, by Jim Biggs, vs. Northwestern, Feb. 28, 1959. Field Goals Scored—12, by Brian Kulas, vs. Purdue Jan. 10, 1959, and by Jim Biggs vs. Purdue, Feb. 9. 1959.

Best Field Goal Percentage—.600, by Brian Kulas vs. Purdue, Jan. 10, 1959 (12 of 20 attempts).

Free Throws Scored—10, by Jim Biggs vs. Northwestern, Feb. 28, 1959. Free Throws Attempted—11, by Brian Kulas vs. Illinois, Jan. 5, 1959, and Jim Biggs, Feb. 28, 1959 vs. Northwestern.

Number of Rebounds—17, by Bob Barneson vs. Purdue, Feb. 9, 1959. (Team had 48).

WISCONSIN TEAM SINGLE GAME HIGHS

Total Points Scored—91, vs. Purdue, Feb. 9, 1959.
Field Goals Scored—35, vs. Purdue, Feb. 9, 1959, and Iowa, Feb. 14, 1959.
Free Throws Attempted—42, vs. Indiana, Mar. 7, 1959.
Free Throws Scored—27, vs. Indiana, March 7, 1959.
Personal Fouls—24, vs. Michigan, Feb. 23, 1959.

FINAL WISCONSIN BASKETBALL TEAM STATISTICS (BIG TEN GAMES ONLY)

Name	G	FGA	FG	Pct.	FTA	FT	Pct.	Reb.	PF	Pts.	Av.	
Bob Barneson, f	13	150	57	380	59	44	746	104	50	158	12.2	
Jim Biggs, f	12	159	56	352	50	36	720	61	15	148	12.3	
Rick Murray, g			50	360	31	14	452	29	11	114	9.5	
Ivan Jefferson, f	14	107	34	318	61	26	426	72	30	94	6.7	
Bob Serbiak, g	12	70	32	457	14	10	714	20	21	74	6.2	
Brian Kulas, g	4	69	26	377	28	15	536	31	13	67	16.8	
Steve Stephens, g	14	48	17	354	33	26	788	23	14	60	4.3	
Bob Rossin, c	9	34	14	412	21	12	571	33	24	40	4.4	
Dale Hackbart, f	10	51	15	294	23	10	435	35	18	40	4.0	
Dick Dutrisac, g	9	54	16	296	10	2	200	22	2	34	3.8	
Fred Clow, c-f	8	43	8	186	21	16	762	46	17	32	4.0	
Dave Mills, g	12	30	13	433	11	3	273	18	11	29	2.4	
Ray Gross, c	4	31	13	419	9	1	111	27	9	27	6.8	
Loren Ehlers, f	3	6	3	500	9	6	667	1	3	12	4.0	
John Stack, c-f	8	36	6	167	3	0	000	29	6	12	1.5	
Dave Miller, c			1	500	3	2	667	1	5	4	1.0	
Jim Rogneby, g	7	6	1	167	3	1	333	3	2	3	0.4	
Tom Jackson, f	3		0	000	3	1	333	4	3	1	0.3	
Dave Vandermuelen	3	4	0	000	1	0	000	1	2	0	0.0	
momat c	-	1045	000	040	200	205		049	001	040	07.0	

TOTALS 14 1045 362 346 393 225 573 643 261 949 67.8 OPPONENTS 14 1118 484 433 358 227 634 832 269 1195 85.4 NOTE; Wisconsin had 78 team rebounds; opponents had 91 team rebounds; included in above totals.

LOW SINGLE GAME MARKS BY WISCONSIN OPPONENTS

Fewest Field Goals—21, by Notre Dame. For Big Ten Game—29, by Minnesota (second game).

Fewest Free Throws Attempted—13, by Notre Dame. For Big Ten Game—18, by Illinois (second game).

Fewest Free Throws Made—10, by California. For Big Ten game—10, by Purdue (first game).

Fewest Personal Fouls—11, by Butler. For Big Ten Game—14, by Purdue

(first game).

^{*}Also won NCAA championship.

John Erickson—Head Coach

Wisconsin's basketball squad will go into the 1959-60 season with a new head coach for the first time in 26 years, as John Erickson, former Little All-American selection from Beloit College, takes over the reins in an attempt to start the Badgers on a

climb toward the national ranking they once knew.

John's a native of Rockford, Ill. where he prepped at East High before entering Beloit College where he became the first player in Beloit's history to score over 1,000 points in a career. Before graduating in 1949 he was selected to the All-Conference teams for three consecutive seasons and was team captain in his junior and senior years. His Little All-American recognition was won in his senior year.



ERICKSON

After graduation he moved to Stevens Point, Wisconsin where his teams won 39 games against only 7 defeats in two seasons. His 1951-52 squad came to the State Tournament and was dfeeaetd in the Championship finals. In the 1952-53 season he coached at Beloit High Schol, winning 14 games and losing 11. His team made the State Tournament, being eliminated by the eventual champion, Menasha, in the first round.

Two years of Army service followed the Beloit High School job, and upon returning from the service in 1955 he took over the head coaching spot at Lake Forest, Illinois, College. His overall record for three seasons at Lake Forest was 37 wins against 35 defeats.

In April of 1958 he was appointed assistant coach under Bud Foster at the University of Wisconsin. After Foster resigned at the completion of the 1958-59 season Erickson was named Head Coach.

The new head man is 31 years old, married and has one daughter.

> Badgers in Helms Hall of Fame

University of Wisconsin basketball coaches and players continue to be honored by being named to the Helms Hall College Basketball Hall of Fame dur-

ing recent years.

William Chandler, captain of Wisconsin's 1917-18 team which won the Big Ten title, and long-time coach of Marquette University basketball teams, was named during the past autumn to the Helms Hall College Basketball Hall of Fame, raising to six the number of former Wisconsin players and coaches now enshrined in the Hall of Fame.

Previously, Christian Steinmetz, all-time Wisconsin high scorer for one season of play with 462 points in 1904-05, and captain of that team, was named to the Hall of Fame in 1957, while George Levis, Big Ten scoring leader in 1915 and 1916, and co-captain of the 1917 Wisconsin team, was named to the Hall of Fame in 1958.

Wisconsin is represented among the coaches by two of the greatest of all-time, Dr. Walter E. Meanwell, and Harold E. 'Bud' Foster. Both were named in 1958. Meanwell coached at Wisconsin from 1911-12 through 1916-17 seasons, then returned following World War I to guide the Badgers through the 1920-21 to 1933-34 seasons.

Another Wisconsin basketball player of the first Meanwell era, Harold Olsen, co-captain with Levis of the 1917 team, is also enshrined in the Hall of Fame in the coaches' section.

Ron Nord-Assistant Coach

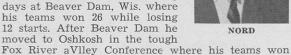
Ron Nord returns to his Alma Mater to assist John Erickson in the 1959-60 campaign. Nord is a 1950 graduate of the University of Wisconsin where he lettered in basketball as a guard under Bud Foster and also won a major "W" on the baseball

Coach Nord is from Minneapolis, Minn., where he played his prep ball at Minneapolis South High

School. In high school he was All-City in football, basketball and baseball.

He entered the United States Air Force during World War II, where he played basketball and baseball in addition to his regular duties of working on the Atom Bomb Project.

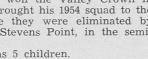
His career coaching record to date is 115 wins against only 66 defeats. He started his coaching days at Beaver Dam, Wis. where his teams won 26 while losing 12 starts. After Beaver Dam he



89 and lost 54.

At Oshkosh his teams won the Valley Crown in 1954-55 and 1955-56. He brought his 1954 squad to the State Tournament where they were eliminated by the eventual champion Stevens Point, in the semifinal round.

Ron is married and has 5 children.



John Orr-Assistant Coach

John Orr comes to Wisconsin to assist his old teammate at Beloit College, Head Coach John Erickson, after a sensational career as a player and high school coach.

The 6-3, 30 year old Orr starred at Beloit College in 1946-49 where he was elected to the All-Conference

squad for three years and the NAIB All-American first team in both 1947 and '48. Previous to his stint at Beloit he played football and basketball at the University of Illinois in 1944-45 where he garnered a second team berth on the All-Conference football team as well as honorable mention on the All-Conference basketball squad.

His college career was interrupted in 1945-46 with a hitch in the service, where he coached and played on the Mare Island, Calif. squad which won 19 and lost 5.



ORR

After his graduation from Beloit in 1949 he played with the Peoria Caterpillars in the National AAU tournament and also spent the 1949-50 season playing professional basketball with the St. Louis Bomband the Waterloo Hawks of the old National Basketball Association.

He started his high school coaching days at Milton Union High in Milton, Wis. At Milton his team won 15 against 7 losses. In 1951 he moved to Dubuque Senior High in Dubuque, Iowa where his teams posted a 103-71 mark from 1951-59. In addition to basketball he coached football as a head coach from 1957-58. His teams compiled a 9-6-1 record.

John is married and has three daughters.

All-Time Series Records With 1959-60 Badger Opponents

BUTLER									
Date	& '	Year	W	lis.	Opp.				
Dec.	16,	1921		20	26				
Dec.	15,			13	20				
Feb.	12,	1924		25	23				
Dec.	19,	1924		16	22				
Feb.	5,	1926		31	24				
Dec.	16,	1927		25	18				
Feb.	10,	1932		28	17				
Dec.	30,			37	27				
Feb.	8,	1936		28	24				
Dec.	23,	1936		23	43				
Dec.	19,				24				
Feb.	5,	1940		46	50				
Feb.	8,	1941		59	55				
Dec.	9,	1946		60	52				
Dec.	8,	1947		61	53				
Feb.	1,	1951		60	35				
Feb.	6,	1952		62	60				
Dec.	1,	1953		70	54				
Jan.	17,	1955		57	53				
Dec.	1,	1955		63	67				
Dec.	3,	1956		50	54				
Dec.	19,	1957		59	58				
Dec.	30,	1958		69	55				
Dec.	1,	1959		82	88				
Wisco	nsir	ı Wo	n 14, Bu	tler	Won 10				

			A STATE	
Date	8z 3	'ear	Wis.	Opp.
Dec.	31,	1929		17
Dec.	5,	1959	53	71
	W	riscon	nsin Won 1.	
	Io	wa S	State Won 1	

MOUDE DAME								
NOTRE DAME Date & Year Wis. Opp.								
				VIS.	Opp.			
Feb.					19			
Feb.		1928		14	21			
Dec.	13,	1937		31	33			
Dec.	10,	1938		45	39			
Dec.	12,	1939		33	51			
Dec.	14,	1940		44	43			
Dec.	13,	1941		43	35			
Dec.	14,	1942		59	61			
Dec.	11,	1943		31	41			
Dec.	31,	1943		47	45			
Dec.	16,	1944		46	57			
Dec.	15,	1945		57	65			
Dec.	14,	1946		53	49			
Dec.	13,	1948		54	60			
Dec.	13,	1949		56	58			
Dec.	11,	1950		61	67			
Dec.	8,	1951		53	63			
Dec.	4,	1954		61	72			
Dec.	5,	1955		70	66			
Dec.	8,	1956		55	75			
Dec.	7,	1957		53	75			
Dec.		1958		56	54			
Dec.				58	78			
			asin Wo					
			Dame Wo					

*Overtim	e.				
LO	YC	DLA	OF	CHICA	AGO
Date	&z '	Year		Wis.	Opp.
Feb.	3.	1933		28	26
Mar.	7,	1933		24	39
Dec.	11,	1948		37	40
Dec.	10,	1949		68	55
Dec.	8,	1950		51	54
Dec.	7,	1953		75	54
Dec.	12,	1959		85	67
Wisc	ons	in Wo	on 4,	Loyola	Won 3

MISSOURI

Date	82	Year	Wis.	Opp.
Dec.	22,	1930	37	9
Dec.	31,	1937	40	29
Dec.	30,	1944	52	37
Dec.	9,	1948	58	42
Dec.	20,	1949	48	50
Dec.	12,	1953	64	53
Dec.	13,	1954	56	67
Dec.	15,	1958	68	60
Dec.	14,	1959	66	78
Wisco	nsi	n Wo	n 6, Missouri	Won 3

STANFORD

Date	8z	Year	V	Vis.	Opp.
Jan.	2,	1940		26	39
Dec.	30,	1955		53	65
Wisco	nsi	n Wor	o, Star	ford	Won 2

PITTSBURGH

Date	8z	Year	V	Vis.	Opp.
Dec.	15,	1928		34	24
Dec.	15,	1931		30	29
Dec.	29,	1934		27	31
Dec.	21,	1936		30	41
Dec.	11,	1937		44	36
Dec.	18,	1940		34	36
Mar.	22,	1941		36	30
Dec.	12,	1947		49	36
T:		TIT	F D:44-1		TTT

Wisconsin Won 5, Pittsburgh Won 3

There have been no previous games with Boston College or Canisius.

MARQUETTE

			W		Opp.
Dec.	19,	1917		15	14
Dec.	18,	1920		23	18
Jan.	3,	1923		8	9
Dec.	19,	1923		27	7
					26
Dec.	22,	1926		29	26
Feb.	11,	1930		29	15
Feb.	13,	1930		29	22
Dec.	30,	1930		14	16
Dec.	21,	1931		23	26
Feb.	8,	1932		18	16
					18
					22
Dec.	16,	1933		32	30
Jan.	2,	1934		26	28
Dec.	15,	1934		29	20
Dec.	22,	1934		25	33
Dec.	14,	1935		35	22
Dec.	21,	1935		46	21
Dec.	12,	1936		29	21
Dec.	19,	1936		35	29
Dec.	4,	1937		21	32
Dec.	18,	1937		32	38
Dec.	5,	1938		27	26

Dec.	17,	1938		27	46
Dec.	9,	1939		46	39
Dec.	16,	1939		28	41
					32
Dec.	21,	1940		30	40
Dec.	6,	1941		35	34
Dec.	20,	1941		36	25
Dec.	5,	1942		45	36
					38
Dec.	4,	1943		43	51
Dec.	18,	1943		4()	37
					40
					39
					32
					62
Dec.	7,	1946			51
					55
Dec.	6,	1947		57	50
					60
					63*
					34
Dec.	3,	1949		63	48
Dec.					45
Dec.					42
Dec.	16,	1950		58	61
Dec.	1,	1951		48	46
Dec.					51
Dec.	5,	1952		76	55
Dec.	4,	1953		64	56
Dec.	2,	1958		47	76
	W	iscor	nsin Wo	n 36,	
			ette Wo		

*Overtime.

MICHIGAN STATE

Date	& 1	Year	V	Vis.	Opp.
Dec.	10,	1921		27	13
Dec.				26	16
Feb.	5,	1934		22	23
Dec.	31,	1934		23	21*
Dec.	6,	1935		26	21
Feb.	6,	1937		22	17
Feb.	5,	1938		30	27
Feb.	4,	1939		39	37
Feb.	3,	1940		41	48
Feb.	23,	1946		48	59
Mar.	1,	1946		52	56
Jan.	20,	1947		58	48
Feb.	9,			51	39
Feb.	6,	1950		66	47
Jan.	8,				52
Feb.	24,	1951		35	29
Jan.	21,	1952		39	50
Feb.	16,	1952		55	57
Feb.	23,	1953		45	53
Mar.	9,	1953		58	51
Jan.		1954		57	53
Mar.	1,	1954		79	56
Jan.	8,	1955			94
Feb.	5,	1955	**********	70	73
Feb.	27,	1956		82	89
Feb.	25,	1957		62	78
Jan.	20,	1958		66	52
Feb.				59	93
Feb.	2,	1959		57	88
Mar.		1959		73	93
	Wic	iscor higar	nsin Wor n State V	on 16	14

*Overtime.

IOWA		Jan. 23, 1908	13 23	NORTHWESTERN Date & Year Wis. Op	op.
Date & Year Wis.	Opp.	Jan. 15, 1909 20 Feb. 27, 1909 29	6	Date & Year Wis. Op Jan. 8, 1910 55	9
Date & Year Wis. Mar. 1, 1909	9	Jan. 22, 1910 17	29	Feb. 26, 1910 39	11
Jan. 5, 1912 38	12	Mar. 12, 1910 38	14	Jan. 14. 1911 29 Mar. 8, 1911 23	9
Feb. 12, 1912 30	5	Jan. 13, 1911 16	34	Jan. 6, 1912 32	19
Jan. 10, 1916 36	31*	Feb. 24, 1911 45 Jan. 13, 1913 25	17 15	Feb. 24, 1912 46	11
Feb. 28, 1916 39 Jan. 8, 1918 36	17 22	Mar. 1, 1913 22	19	Feb. 10, 1914 38 Feb. 17, 1914 33	9 26
Jan. 21, 1918 34	19	Feb. 13, 1914 25	20*	Jan. 18, 1916 22	18
Feb. 10, 1919 29	18	Mar. 10, 1914 27	13	Mar. 11, 1916 24 Jan. 8, 1917 29	21 21*
Mar. 10, 1919 27	29	Jan. 11, 1915 28 Feb. 19, 1915 26	24* 21	Feb. 12, 1917 23	21
Jan. 5, 1920 35	18 21	Jan. 8, 1916	17	Jan. 5, 1918	33
Jan. 19, 1920 20 Jan. 7, 1922 18	15	Feb. 25, 1916 35	22	Mar. 7, 1918 26 Jan. 11, 1919 15	18 20
Feb. 13, 1922 18	24	Jan. 26, 1918 21	16	Feb. 22, 1919 23	32
Mar. 8, 1924 19	22	Mar. 13, 1918 24 Feb. 6, 1923 13	18 17	Jan. 3, 1921 12 Feb. 12, 1921 22	13
Mar. 11, 1924 36 Feb. 16, 1925 16	26 15	Feb. 24, 1923 20	19	Jan. 9, 1922 21	10
Mar. 3, 1925 25	23	Feb. 23, 1925 22	30	Feb. 22, 1922 23	11
Feb. 22, 1927 24	21	Mar. 12, 1925 26	32	Jan. 6, 1923 21	10
Mar. 11, 1927 17	26	Feb. 20, 1926 21 Feb. 26, 1926 31	29 32	Mar. 5, 1923 29 Jan. 12, 1924 25	17 10
Feb. 20, 1928 31 Mar. 3, 1928 20	21 17	Feb. 23, 1928 28	22	Mar. 1, 1924 23	14
Jan. 17, 1931 24	13	Feb. 25, 1928 15	31	Jan. 23, 1926 35	27
Feb. 16, 1931 17	19	Jan. 21, 1929	26	Feb. 16, 1926 26 Jan. 22, 1927 25	36 24
Jan. 9, 193321	19	Feb. 25, 1929 27 Feb. 21, 1931 27	24 46	Jan. 15, 1927 28	18
Feb. 13, 1933 25 Jan. 8, 1934 26	31 32	Mar. 2, 1931	24	Feb. 18, 1929 37	23
Jan. 8, 1934 26 Mar. 3, 1934 35	32	Jan. 11, 1932 22	38	Feb. 23, 1929 31 Jan. 4, 1930 14	25 23
Jan. 13, 1936 27	21	Feb. 27, 1932 21	28	Feb. 15, 1930 29	22
Feb. 17, 1936 25	32	Jan. 15, 1934 26 Feb. 26, 1934 25	27 37	Jan. 4, 1932 30	31*
Jan. 18, 1937 29 Feb. 20, 1937 35	23 43	Jan. 5, 1935 18	19	Jan. 18, 1932 24 Jan. 16, 1933 22	28 40
Jan. 7, 1939 28	24	Mar. 4, 1935 24	43	Feb. 25, 1933 28	30
Feb. 10, 1940	37	Jan. 4, 1937 30	43	Jan. 7, 1935 16	9
Jan. 11, 1941 49	35	Mar. 1, 1937 46	43	Jan. 19, 1935 31 Feb. 24, 1936 28	36 33
Jan. 10, 1942	49 45	Jan. 15, 1938 34	40	Mar. 2, 1936 26	49
Feb. 19, 1945 53	54	Feb. 19, 1938	46	Jan. 3, 1938	47
Feb. 24, 1945 38	68	Feb. 6, 1939 31	39	Feb. 12, 1938 23 Feb. 13, 1939 27	27 37
Jan. 7, 1946 50 Feb. 16, 1946 39	57 44	Feb. 18, 1939 32	30*	Mar. 2, 194044	47
Feb. 16, 1946	62	Jan. 13, 1940 36	49 48*	Feb. 10, 1941 48 Jan. 17, 1942 49	46*
Feb. 3, 1947 60	53	Feb. 24, 1940 45 Jan. 13, 1941 48	42*	Feb. 21, 1942 59	46 47
Jan. 12, 1948 60	51	Feb. 17, 1941 43	42	Jan. 9, 1943 67	65
Feb. 21, 1948 40 Feb. 19, 1949 60	62 61	Feb. 16, 1942 34	40	Feb. 22, 1943 54	56*
Feb. 28, 194970	47	Feb. 27, 1943 53	45	Jan. 8, 1944 38 Feb. 4, 1944 50	60
Feb. 13, 195066	62*	Feb. 19, 1944 50	52*	Jan. 6, 1945 37	47† 52
Feb. 18, 1950 53 Feb. 17, 1951 60	44 73	Jan. 29, 1945 34	45	Jan. 27, 1945 44	43
Mar. 3, 1952	75	Feb. 17, 1945 64 Jan. 12, 1946 49	48 53	Jan. 26, 1946	56
Dec. 15, 1952 75	70	Jan. 12, 1946 49 Jan. 28, 1946 46	59	Feb. 9, 1946 58 Jan. 27, 1947 45	63
Dec. 29, 1952	83	Feb. 24, 1947 72	60	Feb. 15, 1947 54	44 42
Jan. 9, 1954 54 Jan. 3, 1955 69	71 86	Jan. 19, 1948 49	44	Feb. 7, 194868	62
Feb. 6, 1956	78	Feb. 14, 1949 48 Feb. 20, 1950 56	53 45	Feb. 23, 1948 59 Feb. 12, 1949 56	54
Feb. 18, 1956 66	80	Feb. 12, 1951 46	62	Feb. 12, 1949 56 Feb. 21, 1949 57	52 46
Jan. 19, 1957 47	70	Mar. 3, 1951 61	64	Feb. 11, 195066	59
Mar. 9, 1957 60 Feb. 17, 1958 61	59 74	Jan. 5, 1952 64	79	Feb. 27, 195067	53
Feb. 14, 1959 84	94	Feb. 11, 1952 67 Dec. 20, 1952 59	78 65	Jan. 15, 1951 68 Jan. 19, 1952 74	56
Wisconsin Won 33, Iowa	Won 27	Jan. 3, 1953 50		Jan. 19, 1952 74 Jan. 17, 1953 78	58 56
		Jan. 2, 1954 66	57	Mar. 7, 1953 74	58
*Overtime.		Feb. 27, 1954 66		Jan. 11, 1954 64	47
•		Feb. 14, 1955		Feb. 26, 1955 72 Feb. 4, 1956 79	80
		Jan. 2, 1956		Mar. 3, 195676	55 70
PURDUE		Mar. 2, 1957 66	85	Jan. 5, 1957 54	75
	0	Jan. 18, 1958 47		Mar. 4, 1957 82	69
Date & Year Wis.	Opp.	Feb. 15, 1958		Mar. 1, 1958	82 86
Jan. 20, 1906	14 15	Feb. 9, 195991		Wisconsin Won 49,	00
Jan. 25, 1907	27	Wisconsin Won 36, Purdu		Northwestern Won 26	
Mar. 15, 1907 37	10	*0>		*Overtime. †Double overtime.	
Jan. 17, 1908 28	24	*Overtime.			

MINNESOTA		Mar. 4, 1946 57 Feb. 8, 1947 60	58 51	Feb. 15, 1943Feb. 11, 1944		53 43
Date & Year Wis.	Opp.	Mar. 1, 1947 55	58 50	Feb. 12, 1944	52	31 49
Feb. 17, 1900 15 Feb. 23, 1901 15	17 42	Jan. 5, 1948 59 Mar. 1, 1948 41	46	Jan. 10, 1948	58	54
Feb. 22, 1902 10	30	Jan. 10, 1949 33 Mar. 5, 1949 45	47 43	Jan. 15, 1949 Jan. 7, 1950		48 61
Feb. 21, 1903 11 Feb. 23, 1906 31	33 24	Jan. 16, 1950 57	54	Mar. 5, 1951 Feb. 23, 1952	58	68 63
Mar. 17, 1906 10 Jan. 12, 1907 11	16 18	Mar. 4, 1950 60 Feb. 3, 1951 47	54 44	Feb. 9, 1953	48	66
Mar. 9, 1907 31	20	Feb. 9, 1952 47 Jan. 5, 1953 53	54 64	Feb. 16, 1953 Jan. 4, 1954		72 70
Jan. 25, 1908 37 Mar. 7, 1908 34	16 14	Jan. 12, 1953 76	74 78	Jan. 16, 1954 Jan. 15, 1955		90 66
Jan. 30, 1909 14 Mar. 9, 1909 37	13 14	Mar. 6, 1954 73	78*	Feb. 7, 1955	58	65
Feb. 5, 1910 24	14	Feb. 21, 1955	71 72	Jan. 7, 1956 Feb. 13, 1956		75 67
Feb. 25, 1910 9 Feb. 4, 1911 16	16 17	Feb. 11, 1956 71 Feb. 18, 1957 53	77 85	Jan. 7, 1957 Feb. 23, 1957		79 85
Mar. 1, 1911 13 Jan. 20, 1912 22	21 12	Feb. 8, 195866	71	Feb. 10, 1958	87	93
Mar. 9, 1912 29	26*	Feb. 24, 1958 63 Jan. 3, 1959 66	71 79	Mar. 7, 1959 Wisconsin Won 37,		97 Won 28
Jan. 18, 1913 19 Feb. 25, 1913 29	11 11	Feb. 21, 1959 50	69	*Overtime.		
Jan. 17, 1914 28 Feb. 28, 1914 27	7 9	Wisconsin Won 50, Minnesota Won 47				
Jan. 16, 1915 23 Feb. 27, 1915 31	20 7	*Overtime.		OHIO S	TATE	
Jan. 15, 1916	11 14	•				0
Jan. 13, 1917 25	33	INDIANA		Date & Year Jan. 21, 1913	Wis.	Opp.
Mar. 10, 1917	13 17	Date & Year Wis.	Opp.	Feb. 15, 1913	27	22
Mar. 16, 1918 11 Jan. 18, 1919 11	19 38	Jan. 29, 1910 11	13	Feb. 16, 1915 Mar. 6, 1915		17 12
Mar. 1, 1919 12 Jan. 31, 1920 28	23 12	Mar. 7, 1910 33	8 9	Jan. 6, 1917 Feb. 17, 1917		22 15
Feb. 28, 1920 26	32	Mar. 10, 1911 18	21	Feb. 24, 1920 Mar. 8, 1920	31	27 22
Jan. 29, 1921 21 Mar. 5, 1921 18	22 12	Feb. 17, 1912 51 Mar. 16, 1912 32	10 21	Feb. 21, 1921	40	21
Jan. 21, 1922 15 Mar. 4, 1922 34	17 20	Feb. 13, 1913 30 Feb. 27, 1913 48	19 10	Mar. 8, 1921 Feb. 23, 1924		24 27
Jan. 20, 1923 24	12	Jan. 12, 1914 57	15	Mar. 3, 1924 Jan. 13, 1925		20 27
Mar. 3, 1923 36 Jan. 10, 1925 14	10 16	Feb. 24, 1914	24 18	Mar. 14, 1925	23	37
Jan. 24, 1925	25 24	Jan. 18, 1915	15 14	Jan. 27, 1927 Feb. 19, 1927		16 20
Mar. 5, 1926 19	31	Mar. 15, 1917 18	16 16	Jan. 7, 1928 Feb. 18, 1928		13 18
Jan. 14, 1928	26 18	Feb. 24, 1919	22	Jan. 11, 1930	32	25
Jan. 5, 1929 29 Jan. 19, 1929 39	21 17	Jan. 8, 1923	10 17	Mar. 3, 1930 Jan. 10, 1931	19	23 29
Jan. 19, 1931 26	28	Jan. 5, 1924 23	21 27	Feb. 23, 1931 Feb. 6, 1933		24 31
Feb. 14, 1931 15 Feb. 20, 1932 17	42 43	Jan. 11, 1926 33	31	Mar. 4, 1933	20	37
Mar. 7, 1932 21 Feb. 10, 1934 31	23 30	Mar. 9, 1926 20 Jan. 8, 1927 23	35 28	Feb. 12, 1934 Feb. 24, 1934	44	23 38
Mar. 5, 1934 34	23	Feb. 26, 1927 23 Jan. 14, 1929 24	31 20	Jan. 4, 1936 Feb. 10, 1936	23 34	44 25
Jan. 21, 1935 38 Feb. 18, 1935 28	31 27	Feb. 16, 1929 27	25	Jan. 11, 1937	22	28
Feb. 13, 1937 32 Feb. 27, 1937 17	37 30	Jan. 23, 1930 23 Mar. 8, 1930 34	21* 23	Feb. 8, 1937 Feb. 25, 1939	38	33* 46
Jan. 8, 1938 35	28	Feb. 15, 1932 21 Mar. 5, 1932 35	33 26	Feb. 17, 1940 Jan. 25, 1941		41 31
Mar. 5, 1938 28 Feb. 20, 1939 32	35 34	Jan. 14, 1933 38	37*	Feb. 14, 1942 Feb. 28, 1942	49	39
Feb. 27, 1939	25 34	Feb. 18, 1933 28 Jan. 12, 1935 30	29* 23	Feb. 3, 1945	36	39 40
Feb. 26, 1940 39	44	Feb. 16, 1935 37 Jan. 20, 1936 24	27* 26	Feb. 9, 1945 Feb. 22, 1947		63 57
Mar. 1, 1941 42	44 32	Feb. 22, 1936 21	54	Feb. 16, 1948	47	53
Mar. 2, 1942 49 Jan. 30, 1943 54	47 33	Feb. 7, 1938 44 Feb. 28, 1938 34	47 32	Jan. 17, 1949 Feb. 4, 1950	47	57 61
Mar. 1, 1943 34	48	Jan. 14, 1939	43 40	Jan. 13, 1951 Feb. 5, 1951		67 51
Feb. 25, 1944 50		Feb. 24, 1941 38	30	Jan. 12, 1952	58	51
Jan. 13, 1945		Jan. 5, 1942	38 36	Mar. 1, 1952 Jan. 19, 1953	64	69 51
Jan. 5, 194645	46	Feb. 13, 1943 44	51	Feb. 28, 1953	69	63

	1954		Jan. 16, 1956		Jan. 7, 1944 43 38
Feb. 12, Jan. 14,	1956	98 100†	Feb. 25, 1956	2 71	Jan. 1, 1946
Feb. 20, Jan. 21,			Feb. 11, 1957 70		Jan. 1, 1947 53 47 Jan. 25, 1947 37 63
Feb. 16,	1957	50 63	Mar. 3, 1958 65	5 72	Jan. 3, 1948 52 47
Jan. 11, Feb. 7,	1958		Jan. 12, 1959		Jan. 24, 1948 36 57 Jan. 3, 1949 50 62
	Visconsin Won hio State Won		Wisconsin Won 29, Michig	an Won 31	Feb. 5, 1949 54 61 Jan. 2, 1950 59 50
			*Overtime.		Feb. 25, 1950 58 76
*Overtime.	†Double overting	ne.	•		Jan. 1, 1951
	MICHIGAN		ILLINOIS		Jan. 7, 1952 49 53 Mar. 8, 1952 58 48
			Date & Year Wis		Jan. 10, 1953 61 71 Feb. 7, 1953 61 65
Date &	Year W 1920		Mar. 3, 1906 36 Jan. 19, 1907 22		Feb. 13, 1954 64 70
	1920		Feb. 1, 1907 4	7 13	Feb. 22, 1954 64 66 Jan. 1, 1955 79 64
	1921		Jan. 18, 1908 28 Mar. 9, 1908 27		Feb. 19, 1955 71 99
		25 17	Jan. 16, 190919	9 28	Jan. 9, 1956 77 96 Jan. 12, 1957 63 79
	1922		Jan. 23, 1909 20 Jan. 15, 1910 20		Jan. 4, 1958 59 64
	1922		Jan. 21, 1910 14	1 34	Jan. 13, 1958 71 70 Jan. 5, 1959 51 77
	1923		Jan. 21, 1911 20 Mar. 11, 1911 18		Feb. 16, 1959 54 93
Jan. 19,	1925	12 14	Jan. 13, 1912 2'	7 10	Wisconsin Won 39, Illinois Won 50 (First game in 1906 season forfeited to
	1925		Mar. 15, 1912 23 Jan. 11, 1913 16		Wisconsin).
	1926		Feb. 21, 1913 18	3 13	
	1928		Jan. 10, 1914 20 Feb. 20, 1914 29	9 16	NORTH DAKOTA
Mar. 5,	1928	19 42	Feb. 8, 1915 19	9 39 7 19	Date & Year Wis. Opp.
	1929		Feb. 13, 1915 1' Jan. 22, 1916 20		Dec. 7, 1936 42 25 Dec. 6, 1937 41 22
	1929		Feb. 19, 1916 34	14 5 14	Dec. 6, 1937 41 22 Wisconsin Won 2,
	1931		Jan. 20, 1917 25 Feb. 24, 1917 1'	7 20	North Dakota Won 0
	1932		Jan. 19, 1918 22 Feb. 23, 1918 23		BADGER CAGERS WHO HAVE
	1932		Jan. 25, 1919 1	5 25	WON BIG 10 SCORING TITLES
	1934		Feb. 15, 1919 14 Jan. 24, 1920 20		Year Name G Pts.
	1935		Feb. 21, 1920 3	3 29	1906 Emmett Angell, f 8 96
	1935		Jan. 22, 1921 23 Feb. 19, 1921 3		1912 Otto Stangel, f 12 177 1915 George Levis, f 12 140
	1937		Feb. 10, 1922 2		1916 George Levis, f 12 117*
	1937	27 41 39 30	Feb. 27, 1922 35 Feb. 16, 1924 15		1942 John Kotz, f 15 242 1947 Bob Cook, f 12 187
Feb. 21,		29 58	Feb. 25, 1924 20	0 31	1949 Don Rehfeldt, c 12 229
Jan. 16,	1939	42 39	Feb. 21, 1925 24 Mar. 9, 1925 24		1950 Don Rehfeldt, c 12 265
	1940		Feb. 28, 1927 28 Mar. 5, 1927 39		*Shared title with Brockenbraugh of Purdue.
	1941		Jan. 16, 1928 3	3 34	ALL-TIME SERIES RECORD
	1943		Mar. 9, 1928 33 Jan. 18, 1930 14	$\begin{array}{ccc} 2 & 22 \\ 4 & 9 \end{array}$	FOR BADGER BASKETBALL
Jan. 16,	1943	55 34	Feb. 24, 1930 23	3 17	TEAMS AND OPPONENTS
	1944		Jan. 5, 1931 13 Jan. 24, 1931 3		Wis. Opponent Won
Feb. 2,	1945	39 50	Feb. 11, 1933 2	5 38	39 Illinois 50
	1945		Feb. 20, 1933 13 Jan. 6, 1934 1		37 Indiana 28
Feb. 11,	1946	56 66	Feb. 17, 1934 28	3 22	29 Michigan 31
	1947		Jan. 11, 1936 2' Feb. 15, 1936 20		16 Michigan State** 14 50 Minnesota 47‡
Feb. 7,	1949 1950	38 40	Jan. 9, 1937 2	31	49 Northwestern 26
Jan. 6,	1951	61 52	Feb. 22, 1937 3: Jan. 21, 1939 3:		32 Ohio State 23 36 Purdue 41
Feb. 26,	1951	50 52	Feb. 19, 1940 3 Feb. 15, 1941 4	5 37	47 Chicago* 21†
Feb. 25,	1952	69 53	Jan. 3, 1942 4	0 55	*No longer in Conference.
	1953		Feb. 23, 1942 4; Jan. 11, 1943 4		**Entered Conference in 1950-51 season. †One game, 1904-05, non-Conference, for
Feb. 20,	1954	77 56	Feb. 20, 1943 20	5 50	western title. Four games, 1899-00, 1900-01, 1901-02,
Jan. 10,	1955	63 90	Jan. 3, 1944 4	3 45*	and 1902-03, non-conference.

INDIVIDUAL AND TEAM BASKETBALL RECORDS AT WISCONSIN

BEST SINGLE GAME SCORING PERFORMANCES

	TE GAME SCC	JRING PE	REORMANCES	1	
Player	Against	Date	Place	FG	FT
Don Rehfeldt	Northwestern	2-11-50	Chicago Stad.	12	11
Don Rehfeldt	Iowa	2-28-49	Madison	13	8
	Indiana	2-10-58	Madison	16	2
	Michigan State	2-27-56	East Lansing	13	7
	Ohio State	1-14-56	Columbus	12	8
	Iowa	3- 7-42	Madison	12	7
	Notre Dame	12- 4-54	South Bend	11	9
	Tulane	12-20-54	Madison	10	11
		2-21-55	Madison	10	11
	Indiana	2-16-53	Madison	10	10
	Northwestern	2-28-59	Madison	10	10
	Iowa	2-14-59	Madison	11	7
	Purdue	2-17-44	Madison		5
	Illinois	2-19-55	Madison		11
	Oklahoma	12-11-54	Norman, Okla.		2
	Princeton	12-29-54	Madison		8
	Purdue	2-28-55	Madison		6
		2- 5-55	Madison		4
			Madison		2
			Madison		3
			Chicago		5
			Columbus		9
			Madison		5
					5
					15
					7
					5
		2-13-50	Iowa City		3
		1-15-49	Madison		7
		3- 5-55	Minneapolis	10	7
		2- 4-56	Evanston, Ill.		11
Rick Murray	Purdue	2- 9-59	Madison	11	5
	Player Don Rehfeldt Don Rehfeldt Don Rehfeldt Bob Litzow Dick Miller John Kotz Dick Cable Dick Cable Dick Cable Dick Miller Paul Morrow Jim Biggs Jim Biggs Jim Biggs Des Smith Dick Cable Dick Miller Bob Litzow Gene Englund Ray Patterson Ab Nicholas Ab Nicholas Paul Morrow Paul Morrow Dick Cable Don Rehfeldt Don Rehfeldt Don Rehfeldt Don Rehfeldt Don Rehfeldt Dick Miller Dick Miller	Player Don Rehfeldt Dick Miller Dick Miller Dick Cable Dick Cable Dick Miller Paul Morrow Jim Biggs Des Smith Dick Cable Dick Miller Bob Litzow Gene Englund Ray Patterson Ab Nicholas Ab Nicholas Ab Nicholas Paul Morrow Dick Cable Don Rehfeldt Dick Miller Minnesota Northwestern	Player Against Date Don Rehfeldt Northwestern 2-11-50 Don Rehfeldt Iowa 2-28-49 Bob Litzow Indiana 2-10-58 Dick Miller Michigan State 2-27-56 Dick Miller Ohio State 1-14-56 John Kotz Iowa 3-7-42 Dick Cable Notre Dame 12-4-54 Dick Cable Tulane 12-20-54 Dick Miller Minnesota 2-21-55 Paul Morrow Indiana 2-16-53 Jim Biggs Northwestern 2-28-59 Jim Biggs Northwestern 2-28-59 Des Smith Purdue 2-14-59 Dick Cable Illinois 2-19-55 Dick Cable Oklahoma 12-11-54 Dick Cable Princeton 12-29-55 Dick Miller Michigan State 2-5-55 Dick Miller Michigan State 2-5-55 Ohio State 1-21-57 Bob Litzow Ohio State 1-21-57	Player Don Rehfeldt Dick Miller Dick Cable Dick Cable Dick Cable Dick Miller Dick Cable Dick Miller Dick Cable Dick Miller Michigan State Dick Miller Michigan State Don Rehfeldt Dick Miller Minnesota Dick Miller Minnesota Don Rehfeldt Don Rehfeldt Don Rehfeldt Don Rehfeldt Don Rehfeldt Dick Miller Minnesota Don Rehfeldt Do	Player Against Date Place FG Don Rehfeldt Northwestern 2-11-50 Chicago Stad. 12 Don Rehfeldt Iowa 2-28-49 Madison 13 Bob Litzow Indiana 2-10-58 Madison 16 Dick Miller Michigan State 2-27-56 East Lansing 13 Dick Miller Ohio State 1-14-56 Columbus 12 John Kotz Iowa 3-7-42 Madison 12 Dick Cable Notre Dame 12-4-54 South Bend 11 Dick Cable Tulane 12-20-54 Madison 10 Dick Miller Minnesota 2-21-55 Madison 10 Jim Biggs Northwestern 2-28-59 Madison 10 Jim Biggs Iowa 2-14-59 Madison 11 Des Smith Purdue 2-17-44 Madison 12 Dick Cable Oliahoma 12-11-54 Modison 12 Dick Cable

FIELDHOUSE RECORDS Team Records—Single Game

Most points scored by one team—107, by Wisconsin (vs. L.S.U., Dec. 18, 1954). For Big Ten game—99, by Illinois (vs. Wisconsin, Feb. 19, 1955).

Most points scored by both teams—180 (Indiana 93, Wisconsin 87, Feb. 10, 1958). For Non-Conference game—175 (Wis. 107, L.S.U. 68, Dec. 18, 1954). Most field goals scored—44 by Wisconsin (vs. L.S.U. Dec. 18, 1954). For Big Ten game—40, by Iowa (vs. Wisconsin, February 14, 1959). For Wisconsin in Big Ten game—37 (vs. Indiana on February 10, 1958).

Most free throws scored-40, by Wisconsin vs. Minnesota, Jan. 12, 1953.

Most free throws attempted—48 by Wisconsin vs. Minnesota, Jan. 12, 1953. 46 by Wisconsin vs. Marquette, Dec. 4, 1948.

Best free throwing average by one team—935 by Wisconsin vs. Michigan State, Mar. 1, 1954 (29 of 31 attempts).

Best field goal shooting average—.579 by Wisconsin (vs. L.S.U., 44 of 76 attempts, Dec. 18, 1954). Big Ten game—.531 by Ohio State (vs. Wisconsin, 26 of 49 attempts, Jan. 21, 1957). For Wisconsin in Big Ten game—.481 (37 of 77 attempts vs. Indiana, Feb. 10, 1958).

Most personal fouls by one team—39 by Marquette vs. Wisconsin, Dec. 4, 1949. For Big Ten game—35 by Purdue, Jan. 5, 1952; 34 by Indiana in 1949. Wisconsin had 30 (vs. Marquette, Dec. 4, 1949 and vs. Illinois, Jan. 1, 1951).

Individual Records-Single Game

Most points scored—37 by John Tidwell, Michigan (15 FG, 7 FT), Jan. 12, 1959. For Wisconsin—34 by Don Rehfeldt, Wisconsin vs. Iowa, Feb. 28, 1949 (13 FG, 8 FT); and 34, by Bob Litzow, Wisconsin vs. Indiana, Feb. 10, 1958 (16 FG, 2 FT).

Most field goals scored—16, by Bob Litzow (vs. Indiana, Feb. 10, 1958). Most free throws scored—12 by Dick Cable, Wisconsin vs. Michigan, Feb. 14, 1953 (14 attempts).

Most free throws attempted—17 by Gene Berce, Marquette, vs. Wisconsin, Dec. 7, 1946. For Big Ten game—16, by Schlundt, Indiana, Jan. 16, 1954. Best field goal shooting average—900, by Frank Howard, Ohio State, vs. Wisconsin (9 of 10), Jan. 21, 1957. For Non-Conference game—.846, by Walter Holt, vs. Rice (11 of 13). Dec. 16, 1957.

Best free throwing percentage—1.000 by Dick Miller, Wisconsin, vs. Minnesota, Feb. 21, 1955 (11 of 11 attempts). Archie Dees, Indiana, vs. Wisconsin, Feb. 10, 1958 (10 of 10 attempts). For Non-Conference game—1.000 by Hal Cervini and Ray Stoll, both of Tulane (each made 10 of 10 attempts). Dec. 20, 1954).

MISCELLANEOUS RECORDS

Most consecutive free throws single game—23 (vs. Michigan State, Mar. 1, 1954. Wisconsin made 29 of 31 for fieldhouse and Big Ten mark.

Most rebounds single game—66 (vs. Purdue, Jan. 3, 1953. Note—Paul Morrow made 30 in same game). Wisconsin also made 65 vs. Northwestern Mar. 7, 1953. Also had 63 vs. Ohio State Mar. 1, 1952.

Most assists single game—31 (vs. L.S.U. Dec. 18, 1954). For Big Ten game—33 (vs. Northwestern, Mar. 7, 1953). Dick Cable made 10 vs. Northwestern, Jan. 20, 1952 and Tony Stracka made 10 vs. Illinois, Feb. 13, 1954.

LEADERS IN BASKETBALL SCORING FOR WISCONSIN

	Sea	sons	В	ig Ter	Gam	es	All	Gam	es Pla	ayed
Player	No.	Years	G	FG	FT	Pts.	G	FG	FT	Pts.
Dick Cable	4	1952-55	60	290	230	810	82	432	316	1180
Don Rehfeldt	4	1945-50	44	254	167	675	81	451	267	1169
Ab Nicholas	3	1950-52	40	212	181	605	66	352	278	982
Bob Litzow	3	1956-58	42	281	77	639	66	418	102	938
Paul Morrow	3	1952-54	46	197	224	618	66	299	307	905
Bob Cook	3	1946-48	35	195	112	502	62	323	201	847
John Kotz	3	1941-43	39	202	108	512	65	318	201	837
Dick Miller	3	1954-56	36	195	173	563	57	269	246	784
Ray Patterson	4	1942-45	49	203	98	504	77	308	152	768
Brian Kulas	3	1957-59	31	135	73	343	54	237	123	597
Gene Englund	3	1939-41	32	109	98	316	61	191	162	544
Tony Stracka	3	1952-54	42	115	122	352	61	176	182	534

BEST SINGLE

BIG TEN SEASON SCORERS

BEST SINGLE ALL-SEASON SCORERS

Year Player	G	FG	FT	Pts.	Year Player	G	FG	FT	Pts.
1956—Miller	_ 14	97	96	290	1955—Cable	22	156	130	442
1953-Morrow	18	92	91	275	1950—Rehfeldt	22	170	96	436
1950—Rehfeldt	12	101	63	265	1956—Miller	22	142	145	429
1955—Cable	14	86	85	257	1949—Rehfeldt	22	146	89	381
1955—Miller	. 14	88	66	242	1951-Nicholas	22	130	106	366
1942-Kotz	15	95	52	242	1952-Nicholas	22	120	121	361
1957—Litzow	_ 14	99	41	239	1957—Litzow	22	150	55	355
1953—Cable	_ 18	86	65	237	1953—Morrow	22	119	114	352
1952-Nicholas	_ 14	79	77	235	1958—Litzow	22	149	26	324
1949—Rehfeldt	_ 12	85	59	229	1942—Kotz	21	125	75	325
1951-Nicholas	. 14	77	72	226	1947—Cook	22	124	75	323
1953—Seifert	. 18	81	57	219	1955—Miller	22	115	87	317
1958—Holt	. 14	77	61	215	1941—Englund	23	103	97	303
1958—Litzow	. 14	95	19	209	1954—Cable	22	116	69	301
1954—Cable	14	76	51	203	1953—Cable	22	110	81	301

INDIVIDUAL AND TEAM BASKETBALL RECORDS AT WISCONSIN

INDIVIDUAL RECORDS

INDIVIDORE RECOR	DU			
Classification of record:	Rec.	Set by:	G	Years
Most points entire varsity career (4 yrs.)	1180	Cable	82	1952-55
Most points entire Big Ten career (4 yrs.)	810	Cable		1952-55
Wost points entire big fen career (4 yrs.)	1044	Cable		1953-55
Most points entire varsity career (3 yrs.)			66	
Most points entire Big Ten career (3 yrs.)	697	Cable	46	1953-55
Most points single season (all-time)	462	Steinmetz		1905
Most points single season (modern)	442	Cable	22	1955
Most points single season (Big Ten)	290	Miller	14	1956
Most points single season (Dig Ten)	275	Morrow	18	1953
	265	Rehfeldt	12	1950
	257	Cable	14	1955
	242	Kotz	15	1942
Most points single game (all-time)	. 50	Steinmetz	a	1905
Most points single game (modern and Big Ten	35	Rehfeldt	b	1950
Most field goals entire varsity career	451	Rehfeldt	81	1945-50
Most field goals Big Ten career	290	Cable	60	1952-55
Most field goals single season (all games)	170	Rehfeldt	22	1950
Wiost field goals shighe season (an games)	101	Rehfeldt	12	1950
Most field goals Big Ten season	- 101			
Most field goals single game (all-time)	_ 20	Steinmetz		1905
Most field goals single game (modern & Big Ten) 16	Litzow	d	1958
Most free throws entire varsity career	. 316	Cable	82	1952-55
Most free throws Big Ten career		Cable	60	1952-55
Most free throws single season (all time)	238	Steinmetz	е	1905
Most free throws single season (modern)	145	Miller	22	1956
Most free throws single Season (modern)	06	Miller	14	1956
Most free throws single Big Ten season	91	Morrow	18	1953
	85	Cable	14	1955
	63	Rehfeldt	12	1950
Most free throws single game (all-time)	_ 26	Steinmetz	f	1905
Most free throws single game (Modern & Big 10) 15	Morrow	g	1953
Best game scoring average entire career	14.4	Rehfeldt	81	1945-50
Topic Sumo poorting at the same of the sam	14.8	Nicholas	66	1950-52
Best game scoring average Big Ten career		Miller	36	1956
Best game scoring average single season	25.7	Steinmetz	S77655 84 Ta	1905
best game scoring average single season	20.2	Cable	22	1955
Best game scoring average Big Ten season	. 22.1	Rehfeldt	12	1950
Best field goal average single season	.436	Cable	22	1954
Best field goal average Big Ten season	.438	Miller	14	1955
Best field goal average single season	.498	Holt	22	1958
Best field goal average Big Ten season	.472	Holt	14	1958
Best field goal average single game	846	Holt	1	1958
Best field goal average Big Ten game	800	Holt	h	1958
		Miller	22	1956
Best free throw average single season (100 att.)		Miller		1956
Best free throw average Big Ten season (100 att.			14	
Best free throw percentage single game		Miller	j	1955-56
Consecutive free throws single game		Miller	j	1956
Consecutive free throws (any set of games)	27	Miller	k	
Consecutive free throws (any set Big Ten games) 29	Miller	m	1955-56
TEAM RECORDS	The state of the s			

TEAM RECORDS

		THAIT	TILL	COLLD				
Most	points	single season	(22	games)	1577	Season	of	1954-55
Most	points	Big Ten season	(18	games)	1162	Season	of	1952-53
			(15	games)	718	Season	of	1941-42
			(14	games)	1037	Season	of	1955-56
			(12	games)	701	Season	of	1949-50
			(19	games)	701	Season	of	1949-50

Most points single game	107 98 198 175	vs. L.S.U., 1954 vs. Ohio State, 1956 (O.S.U. 100, Wis. 98), 1956 (double OT) (Wis. 107, L.S.U. 68), 1954
Most field goals single season	550 391 291 382 261	Season of 1955-56 Season of 1952-53 Season of 1941-42 Season of 1955-56 Season of 1949-50
Most field goals single game (Dec. 18)	44	vs. L.S.U., 1954
Most field goals single Big 10 game (Jan. 14)	41	vs. Ohio State, 1956
Most free throws single season (22 games)	495	Season of 1954-55
Most free throws Big Ten season (18 games) (15 games) (14 games) (12 games)	378 236 345 181	Season of 1952-53 Season of 1941-42 Season of 1954-55 Seasons of '47 & '49
Most free throws single game (Jan. 1)	41	vs. Illinois, 1955

Best field goal percentage for a single season—.370 in 1954-55 (541 goals in 1463 attempts).

Best field goal percentage for a Big Ten season—.369 in 1955-56 (382 goals in 1034 attempts).

Best field goal percentage for a single game—.579 in 1954 55 (44 goals of 76 attempts vs. Louisiana State at fieldhouse, Dec. 18).

Best field goal percentage for a Big Ten game—.482 (41 of 85 attempts at Ohio State, Jan. 14, 1956), and .481 (37 of 77 attempts vs. Indiana, Feb. 10, 1958)

Best free throw percentage for a single season—.714 in 1954-55 (495 free throws out of 693 attempts).

Best free throw percentage for a Big Ten season—.722 in 1955 (345 free throws out of 478 attempts).

Best free throw percentage for a single game—.935 (29 free throws of 31 attempts vs. Michigan State, Mar. 1, 1954. Also fieldhouse and Big Ten record).

EXPLANATION OF SYMBOLS

- a-Scored 15 field goals and 20 of 25 free throws vs. Sparta, Dec. 2.
- b—Scored 12 field goals and 11 free throws vs. Northwestern, Feb. 11.
- c—Scored 20 field goals and 4 free throws vs. Beloit, Jan. 7. d—Scored 16 field goals in 32 attempts vs. Indiana, Feb. 10.
- e-Scored 238 free throws in 317 attempts.
- f-Scored 26 free throws in 30 attempts vs. Two Rivers A.C. on Dec. 30.
- g-Scored 15 free throws in 24 attempts vs. Minnesota, Feb. 15.
- h—Scored 8 of 10 attempts vs. Michigan State, Jan. 20.
- j—Scored 12 of 12 attempts vs. Illinois, January 9, 1956. (Also 11 of 11 vs. Minnesota, Feb. 21, 1955).
- k—Scored last 2 vs. Stanford, 8 vs. Purdue, 4 vs. Indiana, 12 vs. Illinois, and first attempt vs. Ohio State.
- 1-Scored 11 of 13 attempts vs. Rice, Dec. 16.
- m—Scored last four vs. Minnesota in 1955 season, 8 vs. Purdue, 4 vs. Indiana, 12 vs. Illinois, and first attempt vs. Ohio State.

Composite All-Time Won-and-Lost Basketball Record

- All Season Games - W

- Western Conference Games -

Year	Won	Lost	Team Points	Opp. Points	Won	Lost	Team Points	Opp. Points	Final Rank	Wisconsin Coach
1899	0	3	43	58	_	_			_	Dr. J. C. Elsom
1900	1	1	40	32	_	_	_	-	_	Dr. J. C. Elsom
1901	1	1	50	64	_				-	Dr. J. C. Elsom
1902	7	3	316	203						Dr. J. C. Elsom
1903 1904	5 10	2 4	213 422	142 396						Dr. J. C. Elsom Dr. J. C. Elsom
1904	10	8	681	439						Emmett D. Angell
1906	12	2	370	278	6	2	182	155	2	Emmett D. Angell
1907	11	3	407	264	6	2	217	139	1*	Emmett D. Angell
1908	10	2	366	199	7	2	252	160	1**	Emmett D. Angell
1909	8	4	329	166	5	4	188	139	3	Haskell Noyes
1910	9	5	349	204	7	5	293	190	2	Haskell Noyes
1911	9	6	431	249	6	6	317	223	5	Haskell Noyes
1912	15	0	487 414	223 225	12 11	0 1	382	180	1	Dr. Walter Meanwell
1913 1914	14 15	1 0	520	226	12	0	297 377	187 196	1	Dr. Walter Meanwell Dr. Walter Meanwell
1915	13	4	480	319	8	4	316	246	3	Dr. Walter Meanwell
1916	20	1	674	343	11	1	359	221	1	Dr. Walter Meanwell
1917	15	3	528	332	9	3	290	226	4	Dr. Walter Meanwell
1918	14	3	396	311	9	3	269	234	1	Guy Lowman
1919	5	11	312	369	3	9	231	278	9*	Guy Lowman
1920	15	5	553	402	7	5	332	294	5	Guy Lowman
1921	13	4	411	301	8	4	283	236	1*	Dr. Walter Meanwell
1922	14	5 3	442 344	350 198	8	4	279 286	231 160	2* 1*	Dr. Walter Meanwell Dr. Walter Meanwell
1923 1924***	12 11	5	426	348	8	4	278	259	1*	Dr. Walter Meanwell
1925	6	11	341	395	3	9	237	290	9	Dr. Walter Meanwell
1926	8	9	462	437	4	8	298	331	8*	Dr. Walter Meanwell
1927	10	7	434	395	7	5	312	279	4*	Dr. Walter Meanwell
1928	13	4	453	369	9	3	328	286	3*	Dr. Walter Meanwell
1929	15	2	522	386	10	2	342	285	1*	Dr. Walter Meanwell
1930	15	2	446	315	8	2	255	209	2	Dr. Walter Meanwell
1931	8	9	379	363 482	4 3	8	247 280	303	7* 8*	Dr. Walter Meanwell
1932 1933	8	10 13	441 491	550	4	8	306	348 354	8	Dr. Walter Meanwell Dr. Walter Meanwell
1934	14	6	655	504	8	4	374	333	2*	Dr. Walter Meanwell
1935	15	5	589	492	9	3	363	303	1*	Harold E. Foster
1936	11	9	573	595	4	8	333	417	8	Harold E. Foster
1937	8	12	599	685	3	9	363	443	8*	Harold E. Foster
1938	10	10	730	710	5	7	439	449	7	Harold E. Foster
1939	10	10	630	672	4	8	369	421	7*	Harold E. Foster
1940	5	15	744 1004	810 835	3	9	444	470	9	Harold E. Foster
1941-A 1942	20 14	3 7	979	839	11 10	5	536 718	424 606	1 2*	Harold E. Foster Harold E. Foster
1942	12	9	1022	957	6	6	592	555	4*	Harold E. Foster
1944	12	9	954	921	9	3	603	497	2*	Harold E. Foster
1945	10	11	971	1003	4	8	530	598	6*	Harold E. Foster
1946	4	17	1022	1099	1	11	576	669	9	Harold E. Foster
1947	16	6	1228	1166	9	3	677	637	1	Harold E. Foster
1948	12	8	1047	1068	7	5	608	623	3*	Harold E. Foster
1949	12	10	1199	1058	5	7	623	617	7	Harold E. Foster
1950 1951	17 10	5 12	1278 1250	1159 1252	9 7	3 7	701 790	660 804	2 4*	Harold E. Foster Harold E. Foster
1952	10	12	1280	1310	5	9	817	844	7	Harold E. Foster
1953	13	9	1447	1361	10	8	1162	1123	5	Harold E. Foster
1954	12	10	1494	1393	6	8	952	936	5*	Harold E. Foster
1955	10	12	1577	1598	5	9	1007	1071	6*	Harold E. Foster
1956	6	16	1530	1595	4	10	1037	1080	8*	Harold E. Foster
1957	5	17	1316	1511	3	11	875	1030	9	Harold E. Foster
1958 1959	8	14 19	1382 1376	1527 1743	3	11 13	901	1019 1195	10 10	Harold E. Foster Harold E. Foster
							949		10	riaroid E. Poster
Totals	638	429	41,859	38,173	359	300	25,370	25,463		

^{*}Denotes share of that position. **Tied for first place but lost special playoff to Chicago (18-16). ***Scoring totals include 25-25 tie game played with DePauw (3 overtimes). A—Includes NCAA title.

1959-60 Composite Basketball Schedules for Big Ten Schools

DECEMBER 1 Butler 88. WISCONSIN 82 Iowa 86, Evansville 84 Purdue 70, Valparaiso 57 Ohio State 77, Wake Forest 69 Northwestern 80, Western Mich. 66

DECEMBER 2

Pittsburgh 73, Michigan 57 DECEMBER 3

Michigan State 96, Bowling Green 67 Illinois 83, Butler 75 So. Methodist 73, Minnesota 60 Ohio State 94, Memphis State 55 DECEMBER 5

Iowa State 71, WISCONSIN 53 Ohio State 94, Pittsburgh 49 Purdue 63, Penn State 54 Mich. State 61, Notre Dame 56 (OT) Indiana 103, Ball State 63 Kansas 76, Northwestern 67 Minnesota 75, Vanderbilt 59 Iowa 89, Southern Methodist 58 Drake 71, Michigan 65

DECEMBER 7 Notre Dame 78, WISCONSIN 58

Ohio State 99, Butler 66 Missouri 79, Indiana 76 Purdue 91, Pittsburgh 79 Iowa 79, North Dakota 43 Nebraska 76, Minnesota 66 DECEMBER 9

Notre Dame 93, N'western 88 (2 OT)

DECEMBER 10 Ohio State 81, St. Louis 74

DECEMBER 12 WISCONSIN 85, Loyola (Chicago) 67 Iowa 76, Texas Tech 66 Butler 85, Michigan 63 Detroit 84, Purdue 63 Minnesota 59, Oklahoma 57 Indiana 80, Ohio U. 68 Illinois 93, Western Kentucky 80

DECEMBER 14

Missouri 78, WISCONSIN 66 Illinois 89, Marquette 77 Indiana 67, Kansas State 58 Colorado 76, Iowa 68 (2 OT)

DECEMBER 15

DePaul 87, Purdue 65

DECEMBER 17

Mich. State 82, Nebraska 80 (2 OT) DECEMBER 18

UCLA at Purdue Ohio State at Butler

DECEMBER 19

Ohio U. at Illinois Detroit at Indiana Oklahoma at Iowa Tennessee at Michigan Michigan State at Wyoming Missouri at Minnesota Boston U. at Northwestern WISCONSIN at Marquette

DECEMBER 21

Oklahoma at Illinois Denver at Michigan Michigan State at Brigham Young UCLA at Minnesota Northwestern at Washington Ohio State at Utah Stanford at WISCONSIN

DECEMBER 22

Indiana at Hoosier Classic (Indpls.) Loyola (N.O.) at Iowa Northwestern at Washington Ohio State at Brigham Young Purdue at Hoosier Classic (Indpls.)

DECEMBER 23 Indiana at Hoosier Classic (Indpl.) Michigan State at California Minnesota at Oklahoma

Purdue at Hoosier Classic (Indpls.) DECEMBER 26

Iowa at Holiday Festival (Mad. Sq. Garden) WISCONSIN at Queen City Tourney

(Buffalo)

DECEMBER 28

Illinois at Los Angeles Tourney Indiana at Blue Grass Festival (Louisville)

Iowa at Holiday Festivla (Mad. Sq. Garden)

Michigan at Los Angeles Tourney Michigan State at Butler Minnesota at Raleigh Tourney Northwestern at Los Angeles Tourn. Ohio State at Kentucky WISCONSIN at Queen City Tourn.

DECEMBER 29 Illinois at Los Angeles Tourney Indiana at Blue Gress Festival-

(Louisville) Michigan at Los Angeles Tourney Minnesota at Raleigh Tourney Northwestern at Los Angeles Tourn, Montana State at Purdue

DECEMBER 30

Illinois at Los Angeles Tourney Iowa at Holiday Festival (Mad. Sq.

Michigan at Los Angeles Tourney Minnesota at Raleigh Tourney Northwestern at Los Angeles Tourn,

JANUARY 2

Purdue at Indiana Miami (O.) at Michigan Iowa at Minnesota Michigan State at Wisconsin

JANUARY 4

Illinois at Ohio State Indiana at Northwestern Iowa at WISCONSIN

JANUARY 9

Indiana at Ohio State Michigan at Michigan State Minnesota at Illinois Northwestern at Iowa WISCONSIN at Purdue

JANUARY 11

Illinois at Purdue Indiana at Michigan Michigan State at Iowa Northwestern at WISCONSIN Delaware at Ohio State

JANUARY 16

Michigan State at Illinois Minnesota at Michigan Northwestern at Ohio State Purdue at Iowa

JANUARY 18 Illinois at Minnesota

IANUARY 23

lowa at Michigan State Minnesota at Northwestern Ohio State at Purdue

JANUARY 25

Minnesota at Iowa

JANUARY 27 No. Dakota at WISCONSIN JANUARY 28

Washington (St. Louis) at Michigan

JANUARY 30 Illinois vs. Notre Dame (Chi. Stad.) Indiana at DePaul Michigan at Purdue Michigan State at Ohio State WISCONSIN at Minnesota

FEBRUARY 1

Michigan at Ohio State Minnesota at Michigan State Northwestern at Indiana

FEBRUARY 6

Illinois at Michigan Indiana at WISCONSIN Ohio State at Northwestern Purdue at Michigan State

FEBRUARY 8

Illinois at Michigan State Iowa at Indiana Northwestern at Minnesota Ohio State at WISCONSIN Purdue at Michigan

FEBRUARY 13

Iowa at Ohio State Michigan State at Minnesota Northwestern at Michigan Purdue at Illinois WISCONSIN at Indiana

FEBRUARY 15

Michigan at Indiana Minnesota at Purdue Ohio State at Illinois WISCONSIN at Iowa

FEBRUARY 20 Illinois at WISCONSIN

Indiana at Iowa Michigan at Minnesota Ohio State at Michigan State Purdue at Northwestern

FEBRUARY 22

Indiana at Illinois Iowa at Purdue Michigan State at Northwestern WISCONSIN at Michigan

FEBRUARY 27

Iowa at Illinois Michigan State at Michigan Minnesota at Indiana Northwestern at Purdue WISCONSIN at Ohio State

FEBRUARY 29

Michigan at Illinois Ohio State at Indiana WISCONSIN at Northwestern

MARCH 5

Illinois at Northwestern Indiana at Michigan State Michigan at Iowa Purdue at WISCONSIN Ohio State at Minnesota